



 $a \cdot 1 ight$

ALIGN

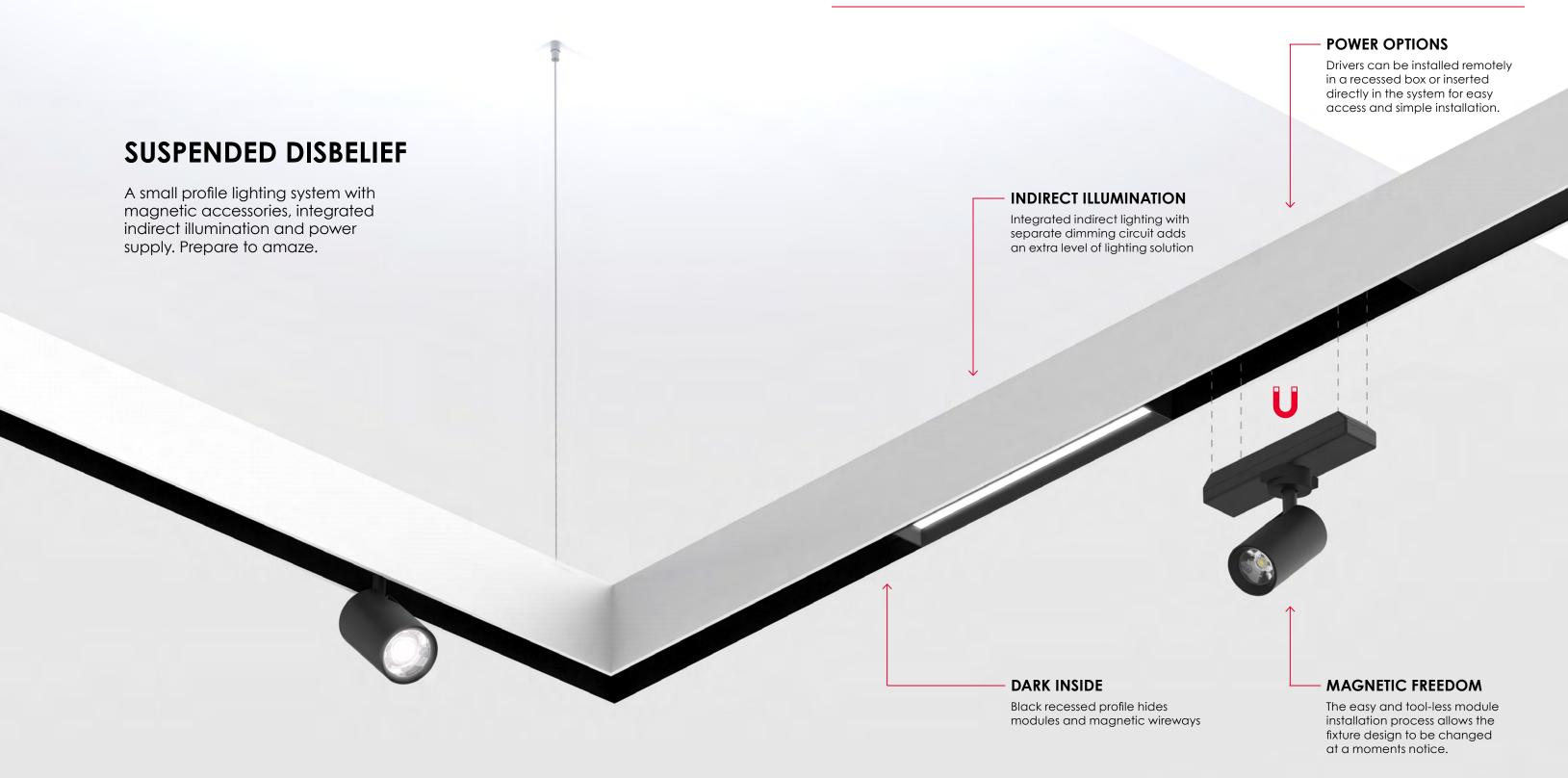




EDGE TO EDGE, INTEGRATED UPLIGHT **DOWN AND UP** The suspended Align, ALG2, features integrated uplight with independent The Stride module is available in 4 lengths and can be adjusted dimming control. on-site to a dropped position. DISCREET PLACEMENT Pace accessories add precision lighting without direct sight line LINEAR ILLUMINATION to the light source. With Pace, customize your linear ambient lighting with three lens options: HE Tech™, Baffled Optic 55° and Baffled Optic 22°. **ALL ABOUT ANGLES** The two Alta projectors are available with narrow or medium beam angles. Swivel the projector head as needed to light your subject. MOUNTING OPTIONS Align is available in recessed,

surface, and suspended mounting options.







VANISHING ACT

A recessed mounted Align integrates into the design of a room while providing high performance illumination when and where you need it.

DARK INSIDE

Black recessed profile hides modules and magnetic wireways

MAGNETIC FREEDOM

The easy and tool-less module installation process via magnetic connection means the lighting design can be changed at a moments notice.

SEAMLESS INTEGRATION

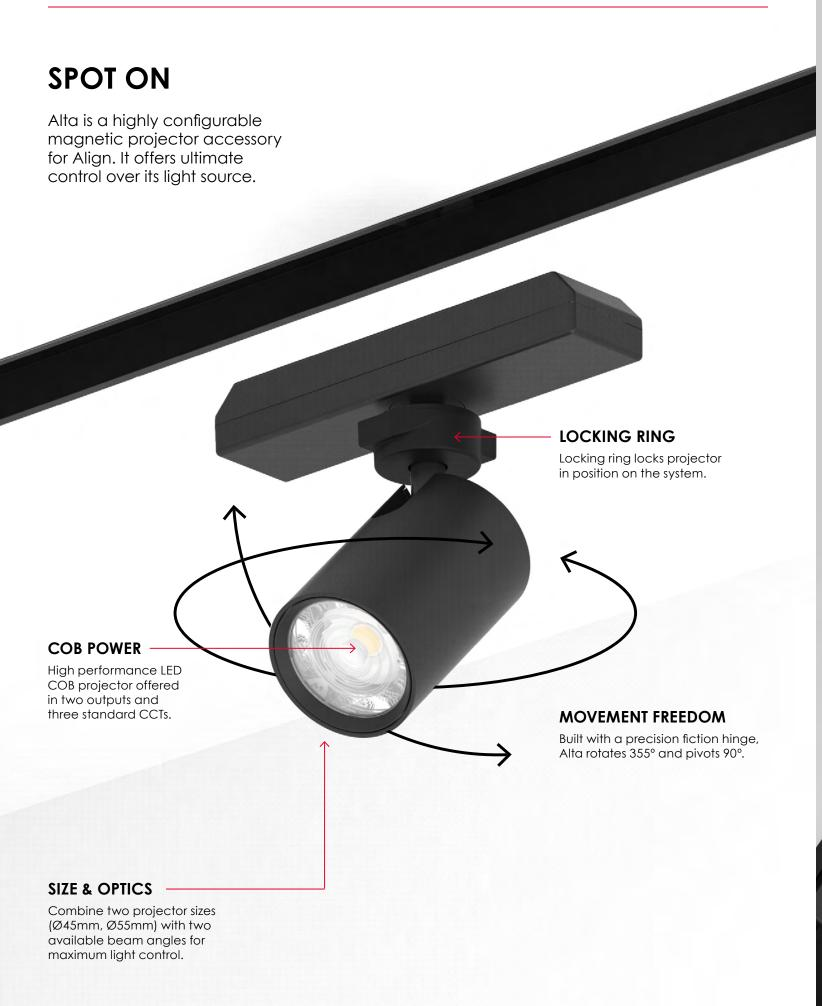
Architectural grade spackle flange integrated to the profile hides all mounting hardware.

CORNERS

Standard 90° corners enable the system to turn left or right as well as changing planes from vertical to horizontal.



POWER OPTIONS Drivers can be installed remotely in a recessed box or inserted directly in the system for easy access and simple installation. SURFACE TO AIR Easily mount Align on vertical or horizontal surfaces and even suspend sections as needed. Anything is possible. **LOW PROFILE MAGNETIC FREEDOM** The sleek and minimalistic finish of The easy and tool-less module the extrusion allows it to seamlessly **DARK INSIDE** installation process via magnetic integrate into architecture and connection means the lighting design Black recessed profile hides disappear into the design. modules and magnetic wireways. can be changed at a moments notice.





UNIQUELY VERSATILE Stride modules come standard with two lens options: squared and rounded. Each module has two lens positions that can be changed at any time and even on-site if needed. The resulting look is either flush with the system or a drop lens. YOU HAVE THE POWER Play with different lens positions to create your one-of-a-kind design. **DROP LENS** Lens positioning can be changed on-site at any time.

ROUNDED DROP LENS

The rounded lens in a dropped position creates ambient glow in all directions.

SQUARED DROP LENS

Use the squared lens in a drop position for a classic look.

ROUNDED FLUSH


When the rounded lens is flush with the system, a small, soft curve is visible.

- SQUARED FLUSH

Use the flush squared lens to get a sleek and clean vibe.







a·light 3728 Maritime Way, Oceanside CA, 92056 760-727-7675 alights.com Assembled in America **Acuity**Brands. **Buy American**